

Powerful Brands
Innovative Products
Exceptional People
Operational Excellence



2019 Interim Results Presentation

August 15th, 2019

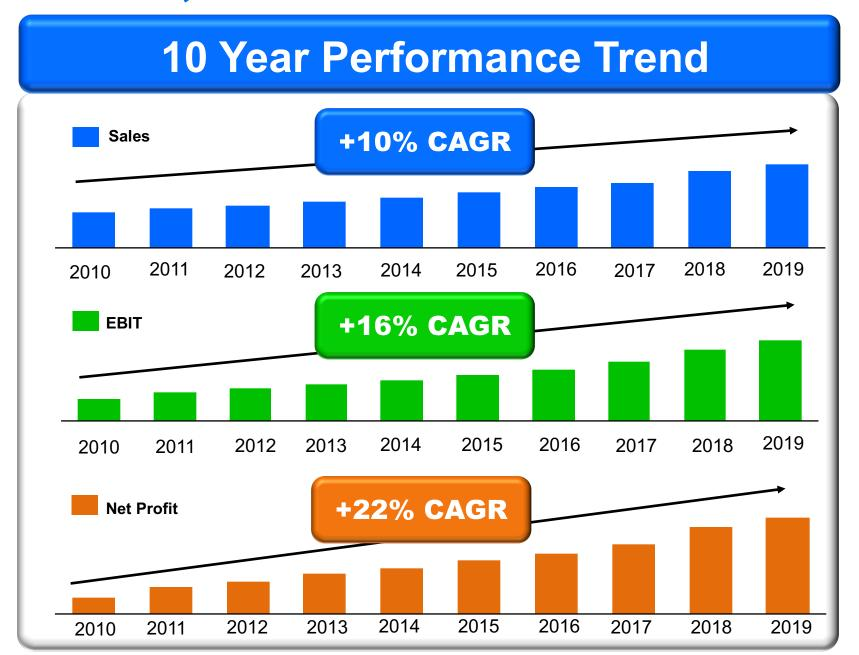
Frank Chan

1H 2019 Results

1st Half Results

	<u>1H 2018</u>	<u>1H 2019</u>	<u>Change</u> <u>LC</u>
Sales	\$3,431	\$3,728	+8.7% +10.7%
Gross Profit	\$1,274	\$1,403	+10.1%
Gross Margin %	37.1%	37.6%	+50 bps
EBIT	\$281	\$314	+11.9%
% of sales	8.2%	8.4%	
Net Profit % of sales	\$255 7.4%	\$285 7.6%	+11.9%
EPS (HK cents)	13.89¢	15.61¢	+12.4%
	·		
Interim Dividend (HK cents)	38.00¢	45.00¢	+18.4%

Sales, EBIT & Net Profit 1st Half



1st Half Segment Results

<u>Segment</u>		<u>1H 2018</u>	<u>1H 2019</u>	<u>Change</u>	LC
Power Equipment	Sales Segment % Op Profit % of sales	\$2,962 86.3% \$280 9.5%	\$3,322 89.1% \$314 9.5%	+12.1% +12.0%	+14.3%
Floorcare & Appliance	Sales Segme Op Prof	fit \$0.6	\$406 10.9% \$0.1 0.0%	-13.3% [-12.0%

1st Half Region Sales

Region	<u>1H 2018</u>	<u>1H 2019</u>	Change LC
North America	\$2,599	\$ 2,845	+9.4% +9.7%
Region %	75.8%	76.3%	
Europe	\$555	\$ 595	+7.3% +14.2%
Europe Region %	\$555 16.2%	\$ 595 16.0%	+7.3% +14.2%
Region %	16.2%	16.0%	
	·		+7.3% +14.2% +4.1% +12.8%

1st Half Income Statement

	<u>1H 2018</u>	<u>1H 2019</u>	<u>Change</u>
Sales	\$3,431	\$3,728	+8.7%
Gross Profit % of sales	\$1,274 37.1%	\$1,403 37.6%	+10.1%
Selling, Distribution, & Advertising	\$522	\$582	+11.4%
Administrative Expenses	\$375	\$403	+7.4%
Research & Development	\$99	\$108	+9.6%
Total SG&A Expenses % of sales	\$996 29.0%	\$1,093 29.3%	+9.7%
Net Finance Cost	\$5	\$7	+38.3%
Profit before Income Tax	\$275	\$307	+11.4%
Income Tax Expenses	(\$21)	(\$22)	+5.0%
Net Profit % of sales	\$255 7.4%	\$285 7.6%	+11.9%

1st Half Financial Position

	<u>1H 2018</u>	<u>1H 2019</u>	<u>Change</u>
Non-current Assets	\$1,975	\$2,529	+28.0%
Current Assets	\$3,898	\$4,767	+22.3%
Current Liabilities	\$2,266	\$3,145	+38.8%
Net Current Assets	\$1,632	\$1,622	-0.6%
Long-term Liabilities	\$700	\$970	+38.5%
Equity	\$2,907	\$3,181	+9.4%

1st Half Gearing Trend

	<u>1H 2014</u>	<u>1H 2015</u>	<u>1H 2016</u>	<u>1H 2017</u>	<u>1H 2018</u>	<u>1H 2019</u>
Gearing	22.8%	17.7%	16.0%	8.8%	1.8%	13.1%

2019 1H Financial Figures

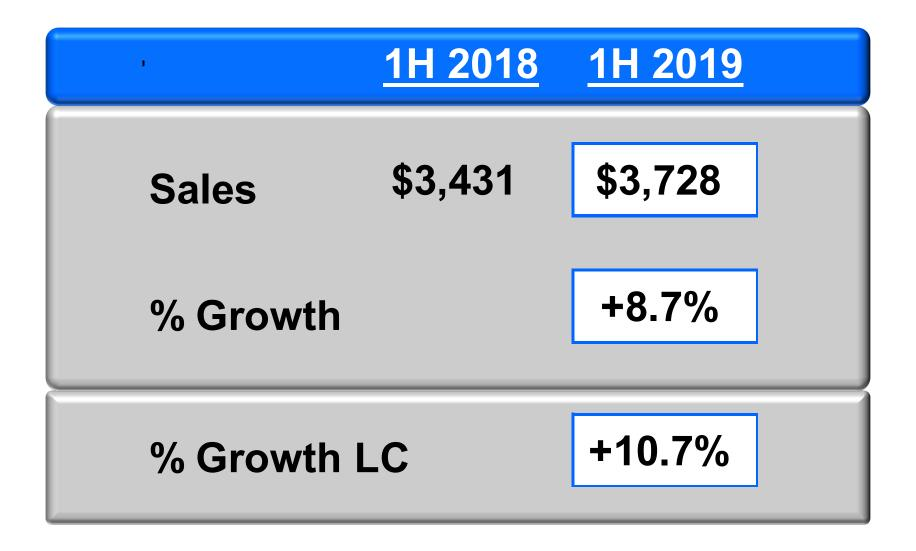
	<u>1H 2018</u>	<u>1H 2019</u>	<u>Change</u>
Inventory	\$1,578	\$1,961	
Days	88	94	+6 days
Receivables	\$1,203	\$1,319	
Days	67	63	-4 days
Payables	\$1,665	\$1,885	
Days	93	91	-2 days
Net Working Capital	\$1,115	\$1,395	
% of Sales	17.0%	18.4%	
Cash Balance	\$863	\$1,206	+39.7%
CAPEX	\$86	\$211	+146.7%

1st Half Debt Profile

	<u>1H 2018</u>	<u>1H 2019</u>	<u>Change</u>
Cash Balance	\$863	\$1,206	+39.7%
Debt with Fixed Maturities	\$565	\$729	+29.0%
Working Capital Financing	\$349	\$894	+156.0%
Total Debt	\$914	\$1,623	+77.5%
Total Net Debt	\$51	\$417	+716.5%
Floating Rate 85	9% \$809	89% \$1,443	+78.3%
Fixed Rate 17	1% \$105	11% \$180	+71.3%
LT Debts - due after 1 year 67	1% \$553	41% \$663	+20%
ST Debts - due within 1 year 39	\$361	59% \$960	+166.0%

Joe Galli

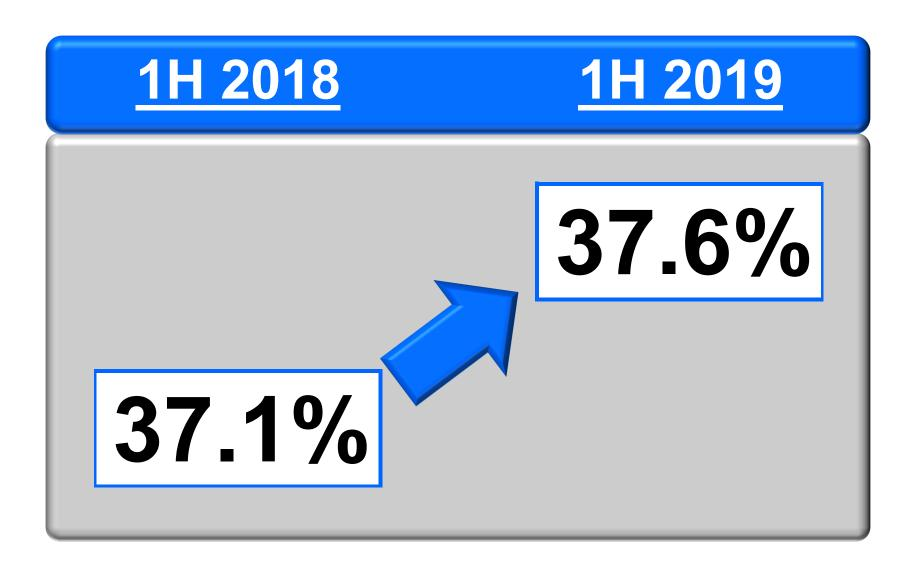
2019 1st Half Sales Growth



1st Half Results

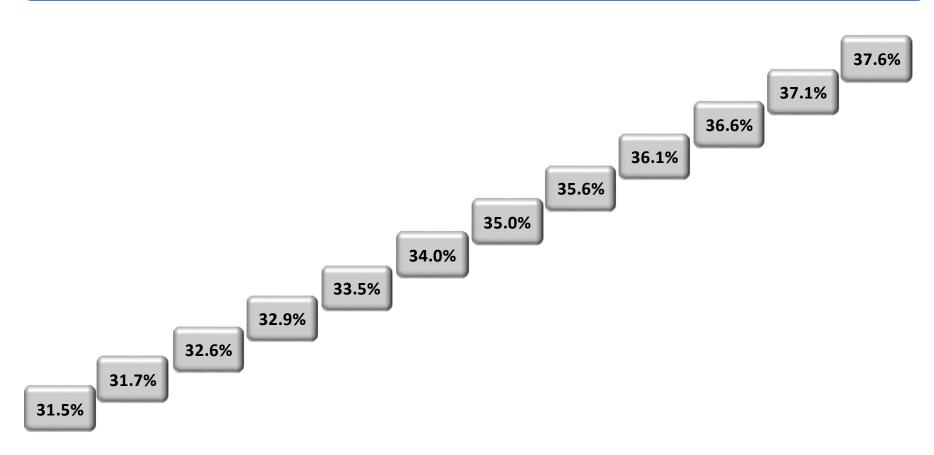
	<u>1H 2018</u>	<u>1H 2019</u>	<u>Change</u>
Sales	\$3,431	\$3,728	+8.7%
Gross Margin %	37.1%	37.6%	+50 bps
EBIT	\$281	\$314	+11.9%
% of sales	8.2%	8.4%	
Net Profit	\$255	\$285	+11.9%
% of sales	7.4%	7.6%	

1st Half Gross Margin

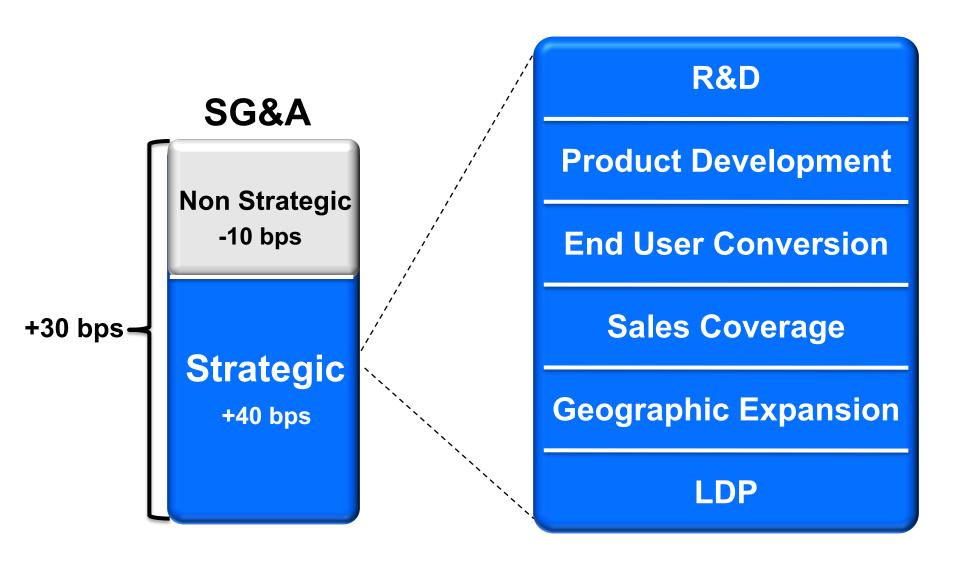


1st Half Gross Margin Trend





1st Half SG&A Strategic Investment



2019 1H Working Capital

	<u>1H 2018</u>	<u>1H 2019</u>	<u>Change</u>
Inventory	\$1,578	\$1,961	
Days	88	94	+6 days
Receivables	\$1,203	\$1,319	
Days	67	63	-4 days
Payables	\$1,665	\$1,885	
Days	93	91	-2 days
WC % of Sales	+17.0%	+18.4%	
WC % of Sales	+17.0%	+18.4%	





TARGET VERTICALS



CARPENTRY & REMODELING





7-1/4" Rear Handle Circular Saw





12" Sliding Compound Miter Saw





Compact Router





21° & 30° Degree Framing Nailers



ONETKEY

9" Cut Off Saw





SURGE™ 1/4" Hydraulic Driver





Installation Drill Driver



MECHANICAL ELECTRICAL PLUMBING





ONETKEY

Sewer Sectional Machine w/ CABLE DRIVETM





Angler™ Pulling Fish Tape





Cable Stripper





ONE KEY.

FORCE LOGICTM 15T Crimper





Digital Torque Wrench



POWER UTILITY







FORCE LOGIC™
10,000 PSI Hydraulic Pump





Utility Remote Control Search Light



USB Rechargeable Utility Hot Stick Light



TRANSPORTATION





ONETKEY

Extended Anvil Controlled Torque 1/2" Impact Wrench





ONETKEY

1/4" & 3/8"
Extended Reach Ratchets



M12 FLEL ONETKEY

1/4" Die Grinders



MECHANICS HAND TOOLS



LIGHTING



PACKOUT



TAPE MEASURES



Stud Tape Measure





Hobby Tools



Plumbing



Air Cannon







Mower Families





Outdoor Families





Snow Blower



Electric Zero Turn Riding Mower



DEEP CLEANING: CARPET CLEANERS & SOLUTIONS





FLOORMATE JET[™]



SPOTLESS GO

