

Powerful Brands
Innovative Products
Exceptional People
Operational Excellence



2018 1H Interim Results Presentation

August 16, 2018

Frank Chan

1H 2018 Results

1st Half Results

(US \$m)	<u>1H 2017</u>	<u>1H 2018</u>	<u>Change</u>
Sales	\$2,882	\$3,431	+19.1%
Gross Profit	\$1,056	\$1,274	+20.6%
Gross Margin %	36.6%	37.1%	+50 bps
EBIT	\$233	\$281	+20.7%
% of sales	8.1%	8.2%	24.60/
Net Profit % of sales	\$204 7.1%	\$255 7.4%	+24.6%
EPS (cents)	11.17¢	13.89¢	+24.4%
Interim Dividend (HK cents)	27.75¢	38.00¢	+36.9%

1st Half Segment Results

(US \$m)		<u>1H 2017</u>	1H 2018	<u>Change</u>
<u>Segment</u>				
	Sales	\$2,467	\$2,962	+20.1%
Power	Segment %	85.6%	86.3%	
Equip.	Op Profit	\$232	\$280	+20.7%
	% of sales	9.4%	9.5%	
	Sales	\$415	\$469	+12.9%
Floorcare & Appliance	Segment %	14.4%	13.7%	
Appliance	Op Profit	\$0.4	\$0.6	+57.7%
	% of sales	0.1%	0.1%	

1st Half Region Sales

(US \$m)	1H 2017	1H 2018	<u>Change</u>
<u>Region</u>			
North	\$2,201	\$2,599	+18.1%
America Region %	76.4%	75.8 %	
Europe	\$446	\$555	+24.3%
Region %	15.5%	16.2%	
ROW (Rest of World)	\$235	\$277	+17.9%
Region %	8.1%	8.0%	

1st Half Income Statement

(US \$m)	<u>1H 2017</u>	<u>1H 2018</u>	<u>Change</u>
Sales	\$2,882	\$3,431	+19.1%
Gross Profit % of sales	\$1,056 36.6%	\$1,274 37.1%	+20.6%
Selling, Distribution, & Advertising	\$431	\$522	+21.4%
Administrative Expenses	\$318	\$375	+17.8%
Research & Development	\$77	\$99	+28.4%
Total SG&A Expenses	\$826	\$996	+20.7%
% of sales	28.7%	29.0%	
Net Finance Cost	\$9	\$5	-41.6%
Profit before Income Tax	\$223	\$275	+23.3%
Income Tax Expenses	\$19	\$21	+8.8%
Net Profit % of sales	\$204 7.1%	\$255 7.4%	+24.6%

1st Half Financial Position

(US \$m)	<u>1H 2017</u>	<u>1H 2018</u>	<u>Change</u>
Non-current Assets	\$1,943	\$1,975	+1.7%
Current Assets	\$3,481	\$3,898	+12.0%
Current Liabilities	\$2,187	\$2,266	+3.6%
Net Current Assets	\$1,294	\$1,632	+26.1%
Long-term Liabilities	\$705	\$700	-0.7%
Equity	\$2,532	\$2,907	+14.8%

1st Half Gearing Trend

	1H 2013	<u>1H 2014</u>	<u>1H 2015</u>	<u>1H 2016</u>	<u>1H 2017</u>	1H 2018
Gearing	26.2%	22.8%	17.7%	16.0%	8.8%	1.8%

1st Half Key Financial Figures

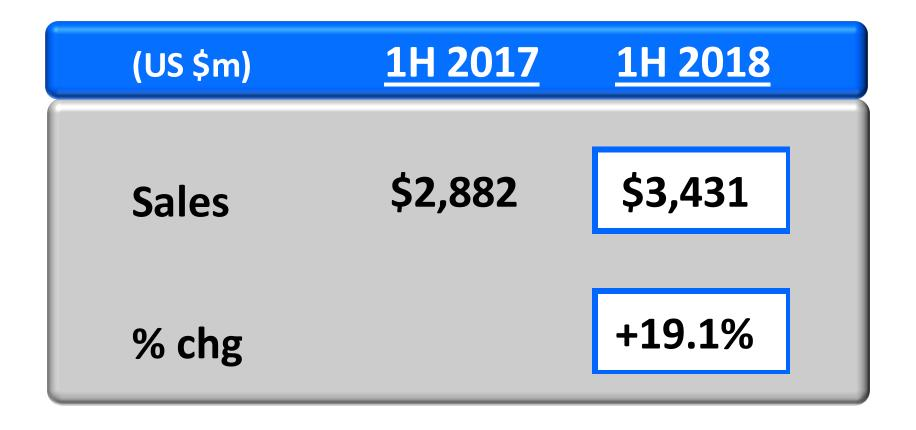
(US \$m)	<u>1H 2017</u>	<u>1H 2018</u>	<u>Change</u>
Inventory	\$1,415	\$1,578	
Days	<i>88</i>	88	+0 days
Receivables	\$1,108	\$1,203	
Days	<i>69</i>	67	-2 days
Payables	\$1,403	\$1,665	
Days	87	93	+6 days
Net Working Capital	\$1,119	\$1,115	
% of Sales	19.1%	17.0%	
Cash Balance	\$818	\$863	+5.5%
CAPEX	\$72	\$86	+18.5%

1st Half Debt Profile

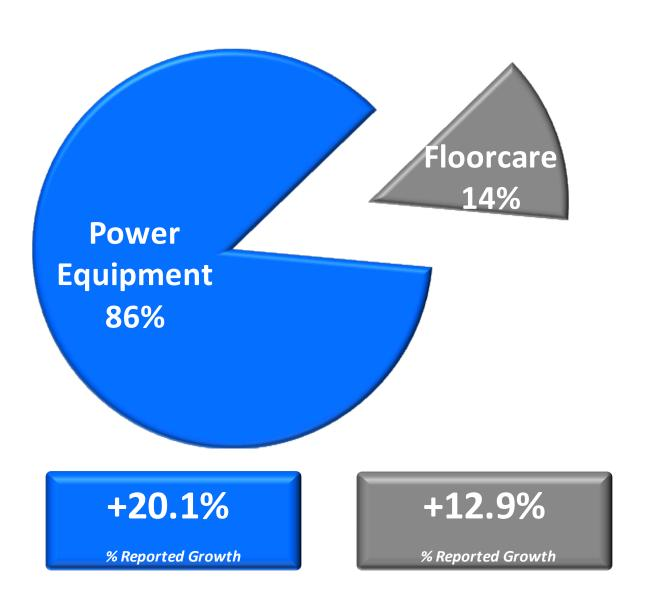
(US \$m)		<u>1H 2017</u>		<u>1H 2018</u>	<u>Change</u>
Cash Balance		\$818		\$863	+5.5%
Debt with Fixed Maturities Working Capital Financing		\$558 \$484		\$565 \$349	+1.3% -27.9%
Total Debt		\$1,042		\$914	-12.3%
Total Net Debt		\$224		\$51	-77.2%
Floating Rate	90%	\$937	89%	\$809	-13.6%
Fixed Rate	10%	\$105	11%	\$105	
LT Debts - due after 1 year	52 %	\$542	61%	\$553	+2.0%
ST Debts - due within 1 year	48%	\$500	39%	\$361	-27.8%

Joe Galli

2018 1st Half Sales Growth



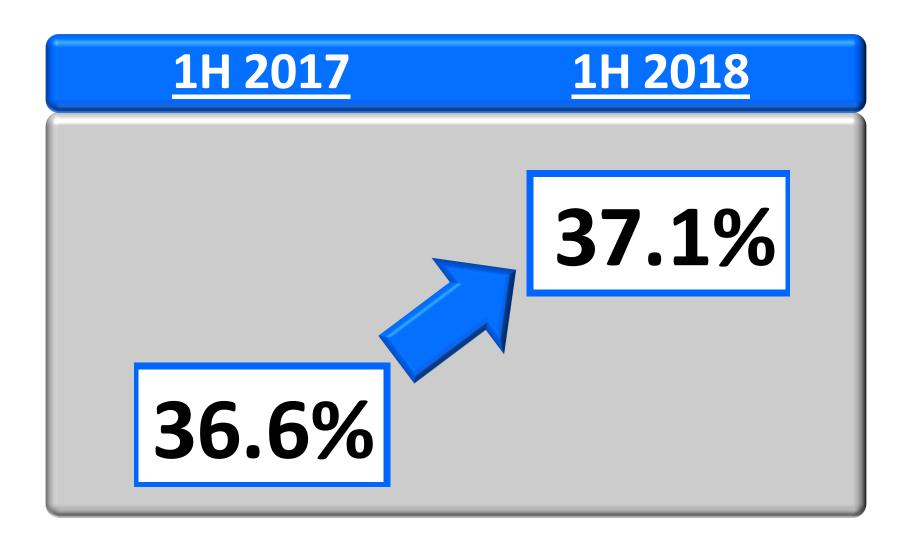
2018 1st Half Sales



1st Half Results

(US \$m)	<u>1H 2017</u>	1H 2018	<u>Change</u>
Sales	\$2,882	\$3,431	+19.1%
Gross Margin %	36.6%	37.1%	+50 bps
EBIT	\$233	\$281	+20.7%
% of sales	8.1%	8.2 %	
Net Profit	\$204	\$255	+24.6%
% of sales	7.1%	7.4%	

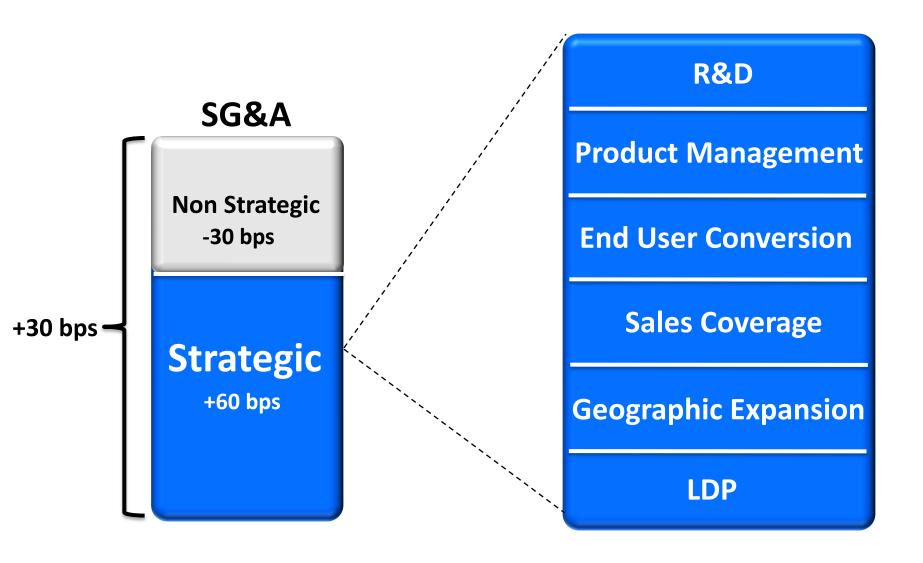
1st Half Gross Margin



1st Half Gross Margin Trend

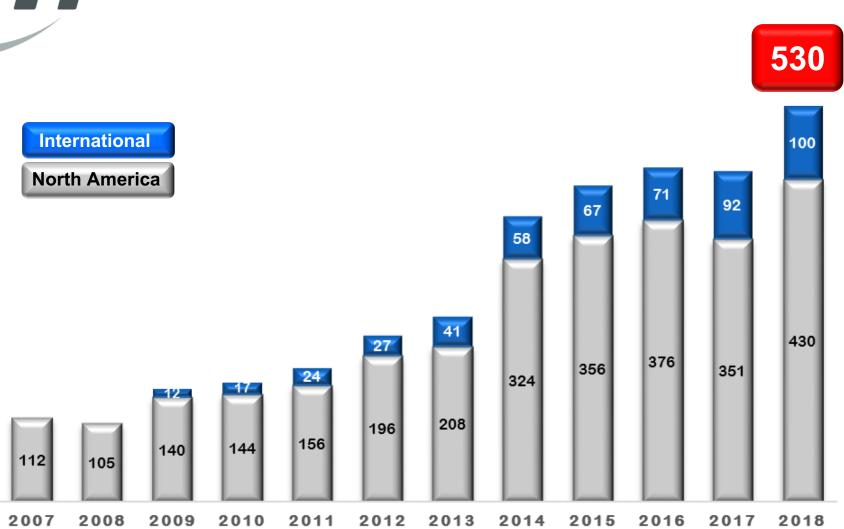


1st Half SG&A Strategic Investment

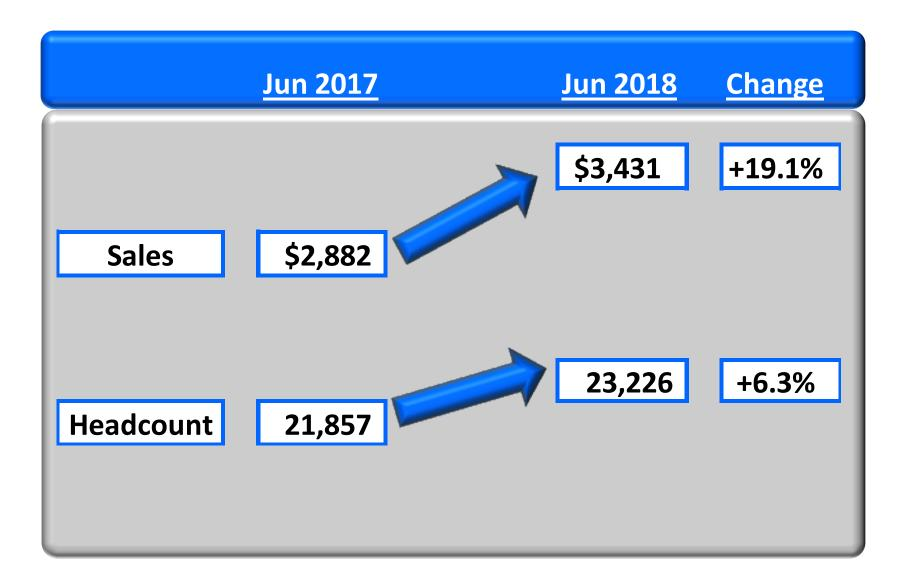




Campus Hires – LDP



1st Half Productivity Progress



2018 1st Half Sales



+29.8%



REGION	% Growth
NA	+27.3%
Europe	+43.0%
ROW	+29.8%

Milwakee



M18 FLEL. GENERATION III



1/2" HAMMER DRILL/DRIVER



1/4" HEX IMPACT DRIVER



HIGH PERFORMANCE
BREAKTHROUGH



HIGH OUTPUT HD12.0 BATTERY PACK





SUPER SAWZALL RECIP SAW



7-1/4" CIRCULAR SAW



8-1/4" TABLE SAW w/ ONE KEY



7"/9" LARGE ANGLE GRINDER



16" CHAINSAW



3-in-1 BACKPACK VACUUM









HEATED AXISTM JACKETS & VESTS





RIVET TOOL





COMPACT INFLATOR





SOLDERING IRON





RATCHETS



1/4" STUBBY IMPACT WRENCH



3/8" STUBBY IMPACT WRENCH





COMPACT 3" CUT OFF









ROCKET DUAL POWER TOWER LIGHT



RADIUS ROVER ROCKET

HIGH OUTPUT LIGHTING



PERSONAL LIGHTING





DRAIN CLEANING EQUIPMENT VERTICAL



POWER UTILITY VERTICAL



TRANSPORTATION VERTICAL



MECHANICS HAND TOOLS



STUDTM TAPE MEASURES



MEASURING PRODUCTS



HAMMERS



CARBIDE TEETH CUTTING ACCESSORIES



CIRCULAR SAW BLADES



PACKOUT[™] MODULAR STORAGE SYSTEM



PORTABLE AIR COMPRESSOR



PEX PINCH CLAMP



CORDLESS STICK VAC



ONE+ 18V FAMILY



CORDLESS MOWERS



CORDLESS OUTDOOR



CARPET CLEANER

BLADE2

